

Dear EMS ISD teacher,

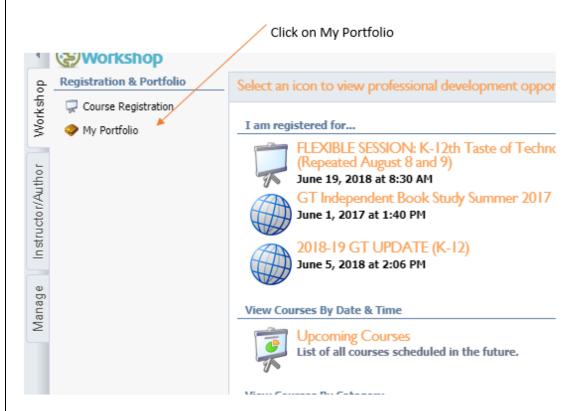
Please use these directions to get into the Eduphoria courses (below) or to upload your certificate into Eduphoria (page 4).

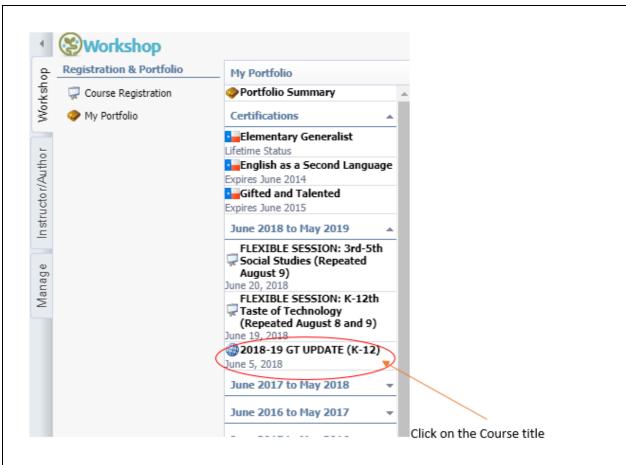
Thank you,

Lori Mabry and Meg Farley

1/20/2021 – Please remember that Workshop is now called Strive in Eduphoria.

## **Getting into the Eduphoria course:**





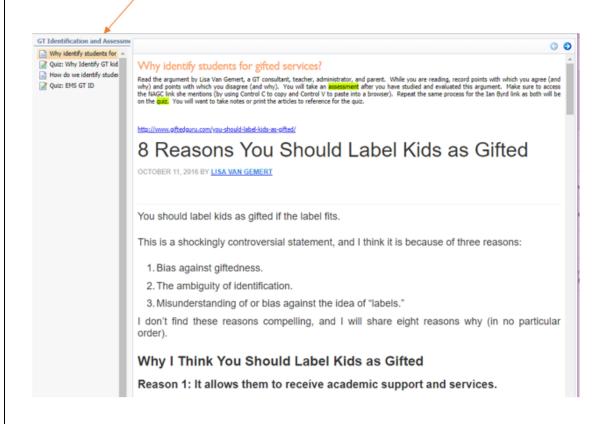
/ Click on Course Content Tab

Workshop			
Registration & Portfolio	My Portfolio		
Registration & Portfolio	Portfolio Summary     A     Certifications	2018-19 GT UPDATE (K-12)	
Wy Pertono	Certifications       *         Social Studies (Repeated August 9)       *         Pressions       *         Pressions       *         Other 30, 2018       *         Pressions       * <td>This 6 hour course will count as the annually equired GT update braning for all pre-APIAP teachers, GT duster course taschers, and any teachers with have GT spoents in their classes. Once registered, open the course and then access the course content tab to begin the course. Course Overview Course Content tab to begin the course. Discussion Attendee: Heg Farley Attendee: Heg Farley Forroll Date: 6/5/2018 Course Attempts: 1 Course Credit The following credit is given when the course is completed: 2018-2019 GT Update, 6 Credits Course Chapters Course Chapters Course Chapters Course Chapters Course Chapter II: GT Identification and Assessment in BMS ISD Chapter II: GT Service Design Chapter IV: Review Gritedness Chapter</td>	This 6 hour course will count as the annually equired GT update braning for all pre-APIAP teachers, GT duster course taschers, and any teachers with have GT spoents in their classes. Once registered, open the course and then access the course content tab to begin the course. Course Overview Course Content tab to begin the course. Discussion Attendee: Heg Farley Attendee: Heg Farley Forroll Date: 6/5/2018 Course Attempts: 1 Course Credit The following credit is given when the course is completed: 2018-2019 GT Update, 6 Credits Course Chapters Course Chapters Course Chapters Course Chapters Course Chapter II: GT Identification and Assessment in BMS ISD Chapter II: GT Service Design Chapter IV: Review Gritedness Chapter	

Click View Button

achers, and any te		T students in their of		for all pre-AP/AP teachers, GT cluster course registered, open the course and then access	/
Course Overview	Course Content	Instructor Notes	Discussion		
After cor 1) Why (	npleting this part o to we identify stude	tion and Assess f the annual update, ents as gifted and ta ents as gifted and ta	you will be ab lented?	IS ISD le to answer the following questions:	View
	II: GT Service ection of the GT an		I review the G	T services offered in EMS ISD, including new additions this upcoming year.	View
In this d	hapter, you will rev	and Instruction iew how the GT clus r class in your conte	ter model is u	sed to serve GT students in elementary, middle, and high school. Then you will apply this knowledge vel.	View
Chapter	IV: Review Gif	tedness			View
To earn	credit, you must en		ennifer Gann.	They will review your work and grant credit if appropriate. When credit is granted, you will receive d reflect credit for this course after receiving that confirmation email.	View

Course content pops up in a new window. It works best if you maximize this window.



Click on the different articles. The icon with the green pencil indicates a quiz.

At the bottom of each quiz, click on Score Practice Assessment.							
10. True or False. In EHS ISD, we identify students for different types of educational services if data indicates they have a unique educational need. Different types of identification and corresponding services							
include 504, SPED, Dyslexia, ESL, and GT. True False							
🥥 Score Practice Assessment							
Thank you to Mag Farlay for providing those directions!							
Thank you to Meg Farley for providing those directions!							
Getting your certificate into Eduphoria:							
1 – Make sure that your certificate clearly states how many hours of GT credit you							
received for the course on the certificate. (If not, go to the workshop provider and ask for assistance. Most providers will have it listed on the certificate for you.)							
2 – Take your certificate to your school's printer and make a digital copy of the certificate and send it to your e-mail address.							
3 – Open your access to Eduphoria. (easiest in Chrome/Strive) (not using Strive, go to #8)							
4 – Click on My Professional Learning.							
5 – Along the tabs on top, click on Portfolio.							
STRIVE							
ENROLLED COURSES COMPLETED COURSES PORTFOLIO							
Strive							
Registration & Portfolio							
6 – Click on My Portfolio at the top left.							
Portfolio Options							
Add New Portfolio Entry							
Add New Certification							
7 – Click on Add New Portfolio Entry on the bottom left.							
4							

 8 – Click on Outside workshop or conference and follow directions from the New Portfolio Entry Wizard. Title it the same as your certificate.

New Portfolio Entry Wizard					
What type of entry do you want to include in your portfolio?					
Outside workshop or conference					
Request for district professional development level					
O College course					
Other					

Some workshops include GT credit, if your workshop includes GT credit on the certificate, please follow these steps:

For GT credit follow this:

Workshop:<br/>APSINumber of GT hours:<br/>12 hoursAP Reader6 hours update

\*If you are unsure about GT hours, please email Lori at <u>lmabry@ems-isd.net</u>.

GT credit hours can range from 2 hours to a full day (6 hours) or more. Please list in the area where it asks for your hours the same amount that is listed on your certificate.

If you are entering in a certificate that does not list GT hours, just leave all the GT credit at 0 and enter in your Texas SBEC CPE hours as the hours of your workshop.

Credit Types						
Value of district credit requested:						
2020-2021 GT Credit 2021-2022 GT Credit 2022-2023 GT Credit GT initial hours (6 hours credit) Texas SBEC CPE						
Comments about the credit request:						
	//					